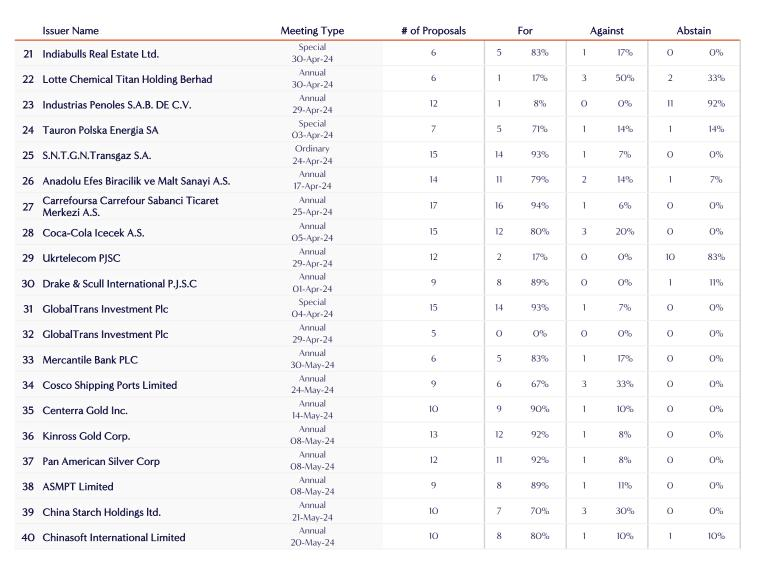


# Q2 2024 REPORTING PERIOD

VOTING SUMMARY	2Q24
Number of meetings eligible to vote	246
Number of resolutions eligible to vote	2584
% of resolutions voted	100%
No. of resolutions voted Against/Abstain	351
% of resolutions voted Against/ Abstain	14%
No. of shareholders' resolutions	10
% of shareholders' resolutions voted	100%
% of meetings with at least one vote against management	63%

POLUNIN
CAPITAL PARTNERS

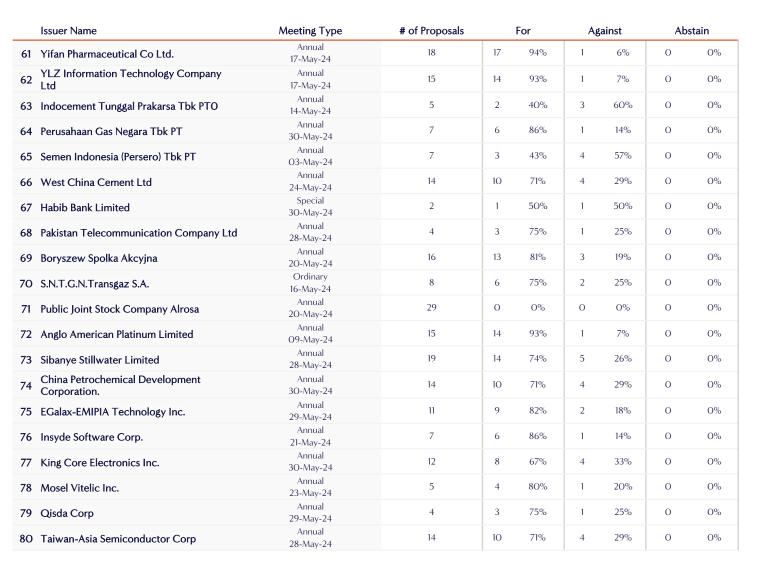
Issuer Name	Meeting Type	# of Proposals	For		Ag	ainst	nst Abst	
1 AES Brasil Energia S.A.	Annual 22-Apr-24	7	6	86%	1	14%	О	O%
2 Companhia Brasileira de Aluminio S.A.	Annual 29-Apr-24	4	2	50%	1	25%	1	25%
3 Companhia Brasileira de Aluminio S.A.	Special 29-Apr-24	2	1	50%	1	50%	О	Ο%
4 Natura &Co Holding S.A.	Annual 26-Apr-24	6	5	83%	1	17%	О	Ο%
5 StoneCo Ltd	Annual 23-Apr-24	8	5	62%	3	38%	О	Ο%
6 Cencosud S.A.	Ordinary 26-Apr-24	12	9	75%	1	8%	2	17%
7 Compania Cervecerias Unidas S.A.	Ordinary 17-Apr-24	13	11	85%	2	15%	О	Ο%
8 Vina Conchay Toro S.A.	Ordinary 23-Apr-24	12	9	75%	2	17%	1	8%
9 Canny Elevator Co. Ltd.	Annual 23-Apr-24	14	12	86%	2	14%	О	Ο%
10 China National Medicines Corp	Annual 25-Apr-24	13	12	92%	0	Ο%	1	8%
Conch Anhui Energy Saving & Environment Protection New Material Co.Ltd	Annual 16-Apr-24	25	22	88%	3	12%	0	Ο%
12 Dongfang Electric Corporation Ltd.	Special 19-Apr-24	3	О	Ο%	3	100%	О	Ο%
13 Oriental Pearl Group Co Ltd	Special O3-Apr-24	4	3	75%	1	25%	О	Ο%
14 Rizhao Port Co. Ltd.	Annual 25-Apr-24	26	18	69%	8	31%	О	Ο%
15 Sany Heavy Industry Co	Special 19-Apr-24	3	О	Ο%	3	100%	О	Ο%
16 Shanghai Mechanical & Electrical Industry Co., Ltd.	Annual 19-Apr-24	17	16	94%	1	6%	О	Ο%
17 Yunnan Copper Co Ltd	Annual 18-Apr-24	13	12	92%	О	Ο%	1	8%
18 Yunnan Luoping Zinc And Electricity Co Ltd	Annual 19-Apr-24	10	8	80%	2	20%	0	Ο%
19 Oriental Weavers	Annual O2-Apr-24	13	8	62%	1	8%	4	31%
20 Oriental Weavers	Special O2-Apr-24	1	О	Ο%	О	Ο%	1	100%





Issuer Name	Meeting Type	# of Proposals		For		Against		Abstain	
41 PagSeguro Digital Ltd	Annual 24-May-24	9	7	78%	2	22%	0	О%	
42 Texhong International Group Ltd	Annual 27-May-24	9	6	67%	3	33%	О	О%	
43 Beibu Gulf Port Co Ltd.	Annual 20-May-24	20	17	85%	3	15%	0	О%	
44 Chengdu Wintrue Holding Co Ltd	Annual O6-May-24	15	12	80%	3	20%	О	Ο%	
45 Chongqing Department Store Co. Ltd.	Annual 30-May-24	77	74	96%	2	3%	1	1%	
46 Fujian Star-net Communication Co. Ltd.	Annual 20-May-24	11	10	91%	1	9%	0	Ο%	
47 Guangxi Liugong Machinery Co. Ltd.	Annual 23-May-24	17	15	88%	2	12%	0	Ο%	
48 ORG Technology Co Ltd	Annual 27-May-24	10	9	90%	1	10%	О	Ο%	
49 Raytron Technology Co Ltd	Annual 17-May-24	18	15	83%	3	17%	0	Ο%	
50 Sany Heavy Industry Co	Annual 24-May-24	15	13	87%	2	13%	0	Ο%	
51 Shandong Huatai Paper Industry Shareholding Co Ltd.	Annual 20-May-24	26	22	85%	4	15%	0	Ο%	
52 Shanghai STEP Electric Corporation	Annual 22-May-24	13	11	85%	2	15%	0	Ο%	
53 Shenglan Technology Co Ltd	Annual 16-May-24	20	18	90%	2	10%	0	Ο%	
54 Sichuan Kelun Pharmaceutical Co Ltd	Annual 15-May-24	25	24	96%	1	4%	0	Ο%	
55 Sinopec Engineering (Group) Co Ltd	Annual 10-May-24	11	9	82%	2	18%	0	Ο%	
56 Tasly Pharmaceutical Group Co Ltd	Annual O8-May-24	21	18	86%	2	10%	1	5%	
57 Tongkun Group Co Ltd	Annual 21-May-24	20	19	95%	1	5%	О	Ο%	
58 TPV Technology Co. Ltd.	Annual 24-May-24	9	8	89%	1	11%	О	Ο%	
59 Xiamen King Long Motor Group Co., Ltd.	Annual 17-May-24	10	9	90%	1	10%	0	Ο%	
60 Xuji Electric Co Ltd	Annual 29-May-24	14	13	93%	1	7%	О	Ο%	







	Issuer Name	Meeting Type # of Proposals For		For	Against		Abstain		
81	Tyntek	Annual 30-May-24	12	8	67%	1	8%	3	25%
82	UPC Technology Corp.	Annual 24-May-24	14	11	79%	3	21%	О	O%
83	Sok Marketler Ticaret A.S.	Annual 16-May-24	13	12	92%	1	8%	О	Ο%
84	Tekfen Holding Co., Inc.	Annual 13-May-24	12	11	92%	1	8%	О	O%
85	Turkcell Iletisim Hizmetleri A.S.	Annual O2-May-24	15	12	80%	2	13%	1	7%
86	Ulker Biskuvi Sanayi AS	Annual O2-May-24	13	10	77%	2	15%	1	8%
87	Drake & Scull International P.J.S.C	Annual 14-May-24	21	14	67%	3	14%	4	19%
88	Standard Chartered plc	Annual 10-May-24	28	26	93%	1	4%	1	4%
89	Export Import Bank of Bangladesh PLC	Annual 27-Jun-24	6	5	83%	1	17%	О	Ο%
90	Sinofert Holdings Ltd.	Annual 07-Jun-24	11	9	82%	2	18%	О	Ο%
91	3SBIO Inc	Annual 25-Jun-24	9	6	67%	3	33%	О	O%
92	Greentown China Holdings Ltd.	Annual 14-Jun-24	12	7	58%	5	42%	О	O%
93	JD Logistics Inc	Annual 21-Jun-24	10	8	80%	2	20%	О	O%
94	Kuaishou Technology	Annual 13-Jun-24	11	8	73%	2	18%	1	9%
95	KWG Living Group Holdings Limited	Annual O5-Jun-24	9	7	78%	2	22%	О	O%
96	Xiaomi Corporation	Annual O6-Jun-24	12	8	67%	4	33%	О	O%
97	Bank Of Changsha Co. Ltd.	Annual 20-Jun-24	16	15	94%	О	О%	1	6%
98	Bank Of Chengdu Co Ltd	Annual 12-Jun-24	22	20	91%	2	9%	О	Ο%
99	Bank of China Ltd.	Annual 28-Jun-24	11	10	91%	1	9%	О	Ο%
100	China Isotope & Radiation Corporation	Annual 14-Jun-24	14	11	79%	3	21%	О	Ο%



Meetings with at least one vote against management recommendation (either Against or Abstain)

120 CPMC Holdings Ltd

Issuer Name	Other	# of Proposals		For	Against		Abstain	
101 China Isotope & Radiation Corporation		2	О	Ο%	2	100%	О	Ο%
O2 China Railway Group Ltd	Annual 28-Jun-24	15	13	87%	2	13%	О	Ο%
O3 Dongfang Electric Corporation Ltd.	Annual 28-Jun-24	20	19	95%	1	5%	О	Ο%
04 Faw Jiefang Group Co Ltd	Special 19-Jun-24	3	1	33%	2	67%	О	Ο%
O5 Jilin Sino-Microelectronics Co Ltd	Annual 11-Jun-24	21	17	81%	3	14%	1	5%
O6 ORG Technology Co Ltd	Special 24-Jun-24	3	1	33%	2	67%	О	Ο%
07 Oriental Pearl Group Co Ltd	Annual 17-Jun-24	10	9	90%	1	10%	О	Ο%
People`s Insurance Company (Group) of China Ltd	Annual 28-Jun-24	22	20	91%	2	9%	О	О%
09 Postal Savings Bank of China	Annual 28-Jun-24	19	18	95%	0	Ο%	1	5%
10 Qingdao Port International Co., Ltd	Annual O6-Jun-24	18	16	89%	2	11%	О	0%
Shanghai Mechanical & Electrical Industry Co., Ltd.	Special 24-Jun-24	1	0	Ο%	1	100%	О	O%
Shanghai Yaohua Pilkington Glass Group Co Ltd	Annual 27-Jun-24	20	17	85%	3	15%	О	O%
13 Sinopharm Group Co Ltd	Annual 13-Jun-24	11	9	82%	2	18%	О	O%
14 Tongkun Group Co Ltd	Special 12-Jun-24	1	0	Ο%	1	100%	О	Ο%
15 Triangle Tyre Co Ltd	Annual 26-Jun-24	11	9	82%	1	9%	1	9%
Zoomlion Heavy Industry Science and Technology Co., Ltd	Annual 28-Jun-24	23	19	83%	4	17%	О	Ο%
17 Fourlis Holdings S.A.	Ordinary 21-Jun-24	10	6	60%	4	40%	О	O%
18 Piraeus Financial Holdings S.A.	Ordinary 28-Jun-24	12	10	83%	2	17%	О	О%
19 China Overseas Land & Investment Ltd.	Annual 21-Jun-24	10	9	90%	1	10%	О	O%

10

70%

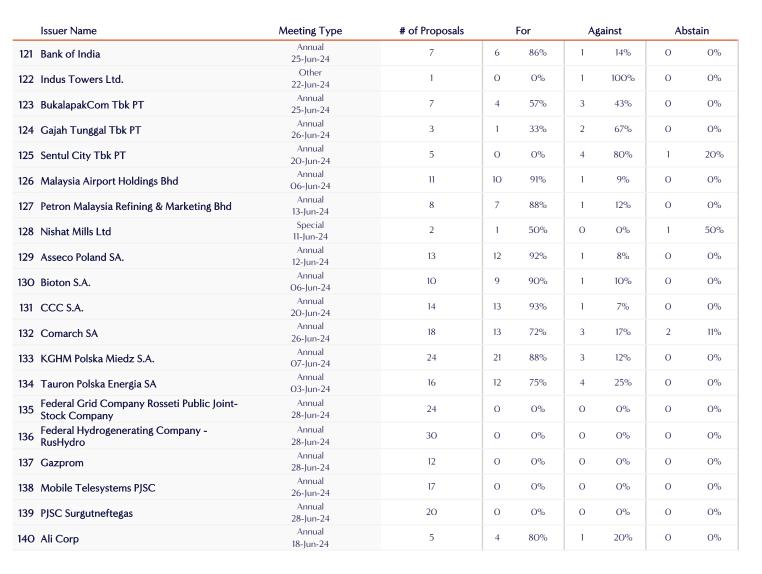
30%

O%

21-Jun-24 Annual

O3-Jun-24







Meeting Type	# of Proposals		For		Against		Abstain	
Annual 26-Jun-24	14	7	50%	2	14%	5	36%	
Annual 20-Jun-24	11	7	64%	1	9%	3	27%	
Annual 14-Jun-24	12	11	92%	1	8%	О	О%	
Annual 14-Jun-24	15	12	80%	3	20%	О	Ο%	
Annual O3-Jun-24	11	9	82%	1	9%	1	9%	
Annual 12-Jun-24	14	11	79%	3	21%	О	Ο%	
Annual 19-Jun-24	12	10	83%	2	17%	О	О%	
Annual 12-Jun-24	11	7	64%	3	27%	0	Ο%	
Annual 14-Jun-24	14	7	50%	1	7%	3	21%	
Annual 26-Jun-24	14	13	93%	1	7%	О	О%	
Annual O4-Jun-24	15	13	87%	1	7%	1	7%	
Annual 10-Jun-24	16	14	88%	2	12%	О	О%	
Annual O5-Jun-24	21	20	95%	1	5%	0	Ο%	
Annual 19-Jun-24	12	9	75%	3	25%	0	Ο%	
Annual 13-Jun-24	20	19	95%	1	5%	0	Ο%	
Annual 13-Jun-24	8	7	88%	0	Ο%	0	Ο%	
Annual 27-Jun-24	11	9	82%	2	18%	0	Ο%	
	Annual 26-Jun-24 Annual 20-Jun-24 Annual 14-Jun-24 Annual 14-Jun-24 Annual 12-Jun-24 Annual 19-Jun-24 Annual 12-Jun-24 Annual 12-Jun-24 Annual 10-Jun-24 Annual 14-Jun-24 Annual 15-Jun-24 Annual 16-Jun-24 Annual 17-Jun-24 Annual 18-Jun-24 Annual 19-Jun-24 Annual 10-Jun-24 Annual 10-Jun-24 Annual 10-Jun-24 Annual 11-Jun-24 Annual	Annual 26-Jun-24  Annual 20-Jun-24  Annual 11  Annual 14-Jun-24  Annual 14-Jun-24  Annual 12-Jun-24  Annual 19-Jun-24  Annual 11-Jun-24  Annual 10-Jun-24  Annual 10-Jun-24  Annual 10-Jun-24  Annual 10-Jun-24  Annual 10-Jun-24  Annual 11-Jun-24  Annual	Annual 26-Jun-24  Annual 20-Jun-24  Annual 11-Jun-24  Annual 11-Jun-24  Annual 12-Jun-24  Annual 12-Jun-24  Annual 12-Jun-24  Annual 11-Jun-24  Annual 12-Jun-24  Annual 12-Jun-24  Annual 12-Jun-24  Annual 14-Jun-24  Annual 14-Jun-24  Annual 14-Jun-24  Annual 16-Jun-24  Annual 19-Jun-24  Annual 11-Jun-24  Annual 11-Ju	Annual 26-Jun-24  Annual 20-Jun-24  Annual 11-Jun-24  Annual 14-Jun-24  Annual 13-Jun-24  Annual 19-Jun-24  Annual 19-Jun-24  Annual 11-Jun-24  Annual 19-Jun-24  Annual 10-Jun-24  Annual 11-Jun-24  Annual 11-Ju	Annual 26-Jun-24	Annual 26-Jun-24	Annual 26-Jun-24	



#### **DISCLAMER**



Polunin Capital Partners Limited ("Polunin") FRN 197479 is authorised and regulated by the Financial Conduct Authority.

This material is provided for informational purposes only and does not constitute an offer to sell or the solicitation of any offer to buy or sell any securities to any person in any jurisdiction. While Polunin has done its best to verify the accuracy of the information contained herein, no reliance should be placed on the information or opinions in this communication, or their accuracy or completeness, for the purpose of making an investment or any other purpose. No representation, warranty or undertaking, express or implied, is given as to the information or opinions in this document or their accuracy or completeness, by Polunin or by its respective directors, officers, employees, affiliates or agents, and no liability is accepted by any of the foregoing as to the information or opinions in this document or their accuracy or completeness. Polunin reserves the right to change or withdraw this information at any time without prior notice.

This material shall not be construed as investment or tax advice on which you may rely for your investment decisions. We expressly confirm that neither Polunin nor its affiliates are making an investment recommendation nor is it providing investment advice of any kind whatsoever.

The information contained within this document is the property of Polunin Capital Partners Limited ('Polunin'). The distribution, possession or delivery of this document in some jurisdictions may be limited or prohibited by law. Persons receiving this document are asked to learn about the existence of such limitations or prohibitions and comply with them.